

MOTIVE 27-AGM

MODEL 27-AGM

VOLTAGE 12

CAPACITY 89Ah @ 20Hr MATERIAL Polypropylene

BATTERY VRLA AGM / Non-Spillable / Maintenance-Free

COLOR Maroon

WATERING No Watering Required





12 VOLT

PHYSICAL SPECIFICATIONS

BCI	MODEL NAME	TERMINAL TYPE	DIMENSIONS © INCHES (mm)			WEIGHT # LBS. (kg)	HANDLES	INSTALLATION ORIENTATION
	_	LENGTH	WIDTH	HEIGHT			Horizontal	
27	27-AGM	6	12.05 (306)	6.84 (174)	9.32 (237)	64 (29)	Plastic Strap	and Vertical

ELECTRICAL SPECIFICATIONS

VOLTAGE CAPACITY A MINUTES		CRANKING PERFORMANCE		CAPACITY ^B AMP-HOURS (Ah)			(Ah)	ENERGY (kWh)	INTERNAL RESISTANCE (mΩ)	SHORT CIRCUIT CURRENT (amps)	
10	@ 25 Amps	C.C.A. ^D @0°F	C.A. ^E @32°F	5-Hr	10-Hr	20-Hr	100-Hr	100-Hr			
12	158	550	660	77	82	89	99	1.19	-	_	

CHARGING INSTRUCTIONS

CHARGER VOLTAGE SETTINGS (AT 77°F/25°C)					
SYSTEM VOLTAGE	12V	24V	36V	48V	
Maximum Charge Current (A)	20% of C ₂₀				
Absorption Voltage (2.40 V/cell)	14.40	28.80	43.20	57.60	
Float Voltage (2.25 V/cell)	13.50	27.00	40.50	54.00	

Do not install or charge batteries in a sealed or non-ventilated compartment. Constant under or overcharging will damage the battery and shorten its life as with any battery.

CHARGING TEMPERATURE COMPENSATION

ADD	SUBTRACT
0.005 volt per cell for every 1°C below 25°C 0.0028 volt per cell for every 1°F below 77°F	0.005 volt per cell for every 1°C above 25°C 0.0028 volt per cell for every 1°F above 77°F

OPERATIONAL DATA

OPERATING TEMPERATURE	SELF DISCHARGE
-4°F to 122°F (-20°C to +50°C). At temperatures below 32°F (0°C) maintain a state of charge greater than 60%.	Less than 3% per month depending on storage temperature conditions

RECYCLE RESPONSIBLY



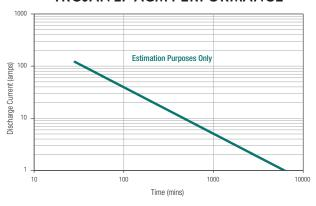




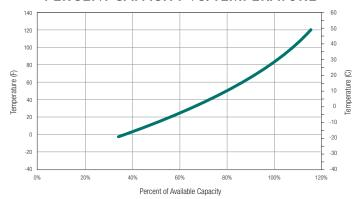
STATE OF CHARGE MEASURE OF OPEN-CIRCUIT VOLTAGE

PERCENTAGE CHARGE	CELL	12 VOLT
100	2.14	12.84
75	2.09	12.54
50	2.04	12.24
25	1.99	11.94
0	1.94	11.64

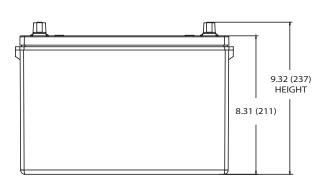
TROJAN 27-AGM PERFORMANCE

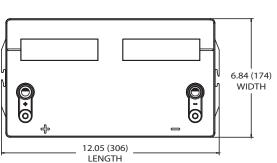


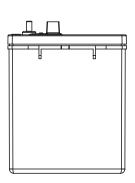
PERCENT CAPACITY VS. TEMPERATURE



BATTERY DIMENSIONS (shown with DT)







TERMINAL TYPE^G

6	DT	AUTOMOTIVE POST & STUD TERMINAL
Cinne		Terminal Height Inches (mm) 0.79 (20) Torque Values in-lb (Nm) Stud: 95 –105 (11 – 12) / AP: 50 – 70 (6 – 8) Bolt 5/16"

- A. The number of minutes a battery can deliver when discharged at a constant rate at 80°F (27°C) and maintain a voltage above 1.75 V/cell. Capacities are based on peak performance.
- Capacities are based up pean perioritation.

 The amount of amp-hours (Ah) a battery can deliver when discharged at a constant rate at 80°F (27°C) and maintain a voltage above 1.75 V/cell.

 Capacities are based on peak performance.
- Ceptatuses are own per period on type of handle or terminal. Batteries should be mounted with 0.5 inches (12.7 mm) spacing minimum.

 D. C.C.A. (Cold Cranking Amps) the discharge load in amperes which a new, fully charged battery can maintain for 30 seconds at 0°F (-18°C) at a voltage above 1.2 V/cell.
- E. C.A. (Cranking Amps) the discharge load in amperes which a new, fully charged battery can maintain for 30 seconds at 32°F (0°C) at a voltage above 1.2 V/Cell. This is sometimes referred to as marine cranking amps @ 32°F or M.C.A. @ 32°F.

 F. Height taken from bottom of the battery to the highest point on the battery. Heights may vary depending on type of terminal.

 G. Terminal Images are representative only.
- H. Weight may vary.











Designed in compliance with applicable BCI, DIN, BS and IEC standards. Tested in compliance to BCI and IEC standards.

