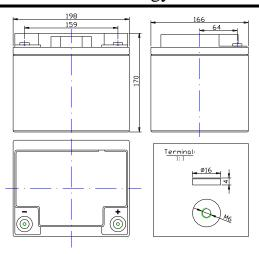


## **Specifications**

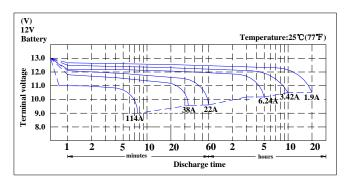
No	minal Voltage	12V			
Rated Ca	pacity (20 hour rate)	38AH			
Dimension	Total Height (with terminals)	170mm(6.69inches)			
	Height	170mm(6.69 inches)			
	Length	198mm(7.80 inches)			
	Width	166mm(6.54inches)			
	Weight	Approx.13.3kg (29.26lbs)			

### **Characteristics**

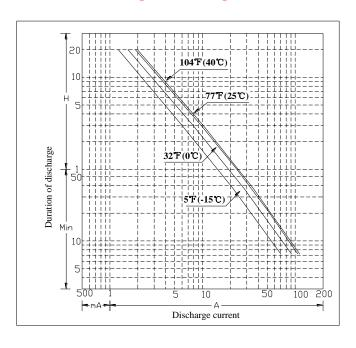
Capacity 77°F(25°C)			20 hour ra	38AH				
		10 hour ra	34.2AH					
		5 hour ra	31.2AH					
Internal Resistance		Full charg	6.5mΩ					
Capacity affected by Temperature (20 hour rate)		104°F (40°C	102%					
		77°F(25°C	100%					
		32 <b>°</b> F(0°C)	85%					
		5 <b>T</b> (-15℃)	65%					
Self-Discharge		Capacity a	91%					
		Capacity a	82%					
77 <b>°</b> F(	77 <b>°F</b> (25°C)		Capacity a	64%				
Standard Terminal			M6					
Max. Discharge		C004 (# )						
Current 7	Current 77°F(25°C)		600A (5s)					
Performance		Crank 30-sec amps to	315A					
		Cold Cranking Amps (30-sec amps to 7.2V @ 0° F (-18° C)			265A			
Reserve Capaci			ty	@ 25Amps	52Min			
(Minutes to 10.5V at 80°F			0°F(27°C)	@ 75Amps	-			
Charging (Constant Voltage)	Су	cle	Initial Charging Current 7.6A Or Small 14.5V~14.9V/77°F (25°C)					
	Flo	oat	13.6V~13					



# Discharge characteristics $77^{\circ}F(25^{\circ}C)$



## **Duration of discharge vs. Discharge current**



# Constant Current Discharge Rating Amperes @ 77 °F (25°C)

Cut off voltage V/cell	15M	30M	45M	1H	2Н	3Н	5H	8Н	10H	12H	20H	24Н
1.75V	58	36	27	21.6	11.4	8.6	6.0	4.1	3.42	2.91	1.90	1.59

#### **FULLRIVER**

#### DC BATTERIES