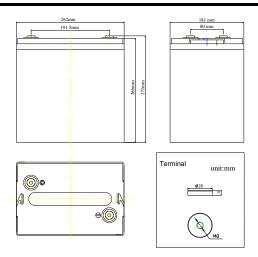


Specifications

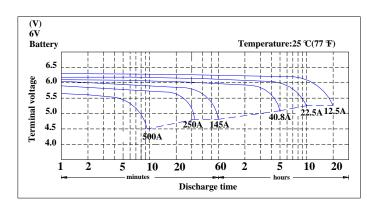
No	minal Voltage	6V		
Rated Ca	pacity (20 hour rate)	250AH		
Dimension	Total Height (with terminals)	272mm(10.71inches)		
	Height	266mm(10.47inches)		
	Length	262mm(10.31inches)		
	Width	181mm(7.13inches)		
	Weight	Approx.35.1kg (77.38lbs)		

Characteristics

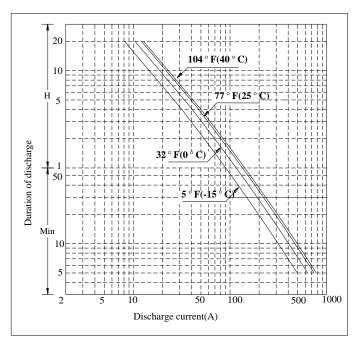
Jiidi detel	ibtics					
Capaci 77°F (25	_	20 hour ra	250AH			
		10 hour ra	225AH			
// [(25 C)	5 hour ra	204AH			
Internal l	Resistance	Full charg	1.3mΩ			
Capacity affected by Temperature		104°F (40°C	102%			
	77°F(25°C	100%				
		32°F(0°C)	85%			
(20 hour rate)		5 ° F(-15°C)	65%			
Self-Discharge 77°F(25°C)		Capacity a	91%			
		Capacity a	82%			
		Capacity a	64%			
Standard	Terminal	M8 2000A (5s)				
	ischarge 77°F(25°C)					
F	Reserve Capaci	ty	@ 25Amps	531Min		
(Minute	s to5.25V at 80	T (27℃)	(27°C) @ 75Amps			
Charging (Constant	Cycle	Initial Cha	mall			
Voltage)	Float	6.8V~6.9	V/77°F (25°C)			



Discharge characteristics $77^{\circ}F(25^{\circ}C)$



Duration of discharge vs. Discharge current



Constant Current Discharge Rating Amperes @ 77 °F (25°C)

Cut off voltage V/cell	30M	45M	1H	2Н	3Н	5H	8Н	10H	12H	20H	24Н
1.75V	222.9	164.6	136.1	78.5	56.6	39.7	27.2	22.5	19.2	12.5	10.5

FULLRIVER